CVRD 2019 - 2023 Financial Plan

Building Inspection Service Function 285



Purpose / Overview of Service

- Building Inspection service is provided for in the Local Government Act (RSBC, 2015, c. 1), Part 9, Division 1, Sections 297-302
- Building Inspection services are provided to Electoral Area's A (except Hornby and Denman islands), B and C
- Building Officials complete plan reviews and on site inspections to monitor code compliance
- Property Service Representatives provide front end customer services to the citizens of the CVRD in the areas of building, planning, sewer and water



2018 Work Plan Accomplishments

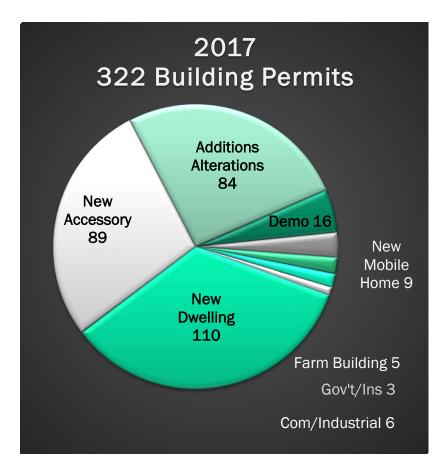
- Issued 273 building permits constructing 120 new dwelling units
- 167 plumbing permits
- 15 bylaw complaint files
- Completed over 1850 building site inspections
- Building permit processing time for 2018 was an average of 12 working days


In Addition

- Provided building and plumbing inspection service for the Village of Cumberland - 2 days per week
- Completed over 400 building site inspections (August 2018)



Permit Activity

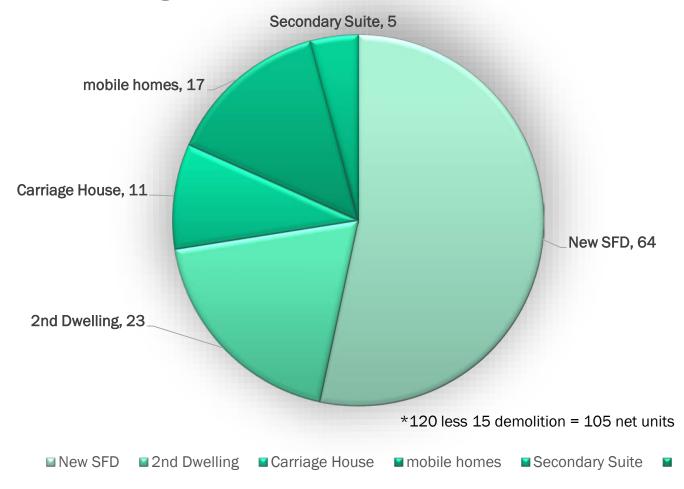






Types of New Dwellings

120 New Dwellings





Building Services Permit Activity

Annual Building Permit Numbers and Construction Value Comparison

Year	Single Dwelling Net Units	Other	Total Number of Building Permits	Construction Value
2011	95	163	258	\$33,700,000
2012	103	123	226	\$27,518,500
2013	64	132	196	\$23,958,654
2014	79	158	237	\$30,706,674
2015	66	161	227	\$36,093,147
2016	104	172	276	\$39,875,414
2017	124	198	322	\$49,430,247
2018	105	168	273	\$49,040,264




Building Inspection Service Permit Activity

Annual Building Permit Numbers, Construction Value Comparison and Revenues

Year	Dwelling Units (net)	Other	Total Building Permits	Construction Value	Budget Projection Permit *Revenue	Actual Permit *Revenue
2016	104	172	276	\$39,875,414	\$184,000	\$266,193
2017	124	198	322	\$49,430,247	\$200,000	\$328,363
2018	105	168	273	\$49,040,264	\$250,000	\$368,662
2019					\$275,000	



^{*}Revenue generated from Building Permit fees only



285 Building Inspection

Operating	2018 Budget		20	2019 Proposed Budget		Increase (Decrease)	
Revenue							
Grants In Lieu		990		990		-	
Requisition		354,086		354,086		-	
Applications/Permit Fees		281,000		308,000		27,000	
Sales of Services Local Gov't		40,000		55,000		15,000	
Other Revenue/Recoveries		9,500		9,500		-	
Transfer from Reserve		0		50,745		50,745	
Prior Years Surplus		302,837		126,815		(176,022)	
	\$	988,413	\$	905,136	\$	(83,277)	
Expenditures							
Personnel Costs		606,401		618,595		12,194	
Operating		167,887		181,541		13,654	
Contribution to Reserve		214,125		105,000		(109,125)	
	\$	988,413	\$	905,136	\$	(83,277)	



2019 Budget Highlights

- Budget permit revenue projection of \$275,000 in 2019
- Operating budget increase by \$13,654
- Contribution to reserves of \$105,000
- Tax requisition remains at \$354,086
- Proposed tax rate \$0.0552 per \$1000 of assessed value
 \$400,000 home = \$22.08
- No Staffing increase projected for 2019
- 2019 will see a personal costs increase of approximately \$12,194
- No capital projects planned for 2019
- Continuation with Service agreement with the Village of Cumberland



Questions?

